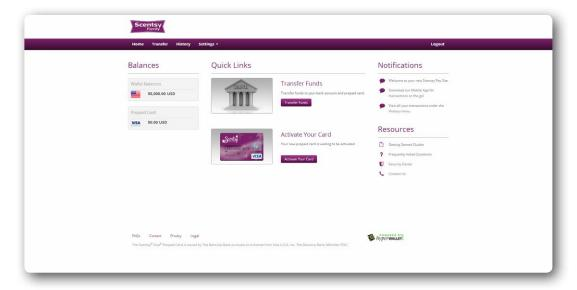
ACTIVATING YOUR PREPAID CARD



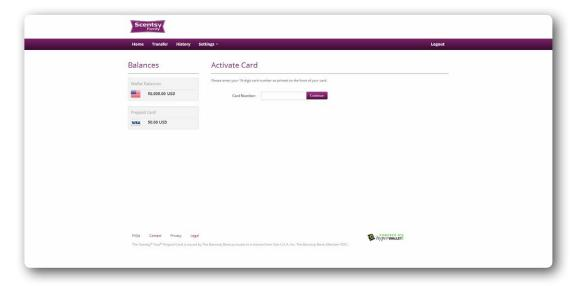
Activating a Prepaid Card

Scentsy will automatically request a prepaid card on your behalf when you join (if this is available for your country).

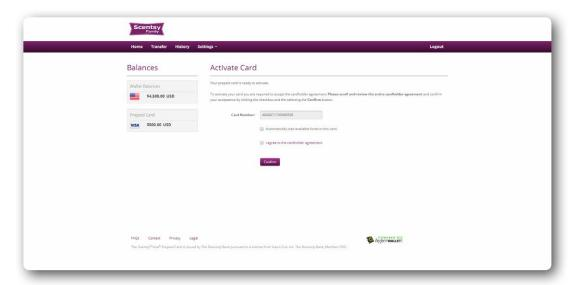
- All Scensty Family prepaid cards must be activated before they can be used to make a purchase. You can activate your card by either:
 - Calling the number on the back of your card and using the automated phone system, or
 - Clicking **Activate Card** on the home screen of your Scensty Family Pay Portal.



*Note: You will be required to provide your 16 digit card number as part of either activation process.



- Click **Confirm** to continue.
- To automatically load all available funds to your prepaid card simply check the box next to this option on the final screen of the activation process.
- You must check the box at the end of the screen to verify that you have read and accept the cardholder legal agreement. Clicking on the link will enable you to download a copy to your computer.



• If you opted to automatically transfer the balance of your funds to your card these funds will now be transferred to your prepaid card in real-time. Consultants who didn't select the automatic transfer can manually add funds to their card in the **Transfer** area of the Scensty Family Pay Portal.